AHDB
AGRICULTURE & HORTICULTURE DEVELOPMENT BOARD

		1990	1995	2000	2005	2010	2011	2012	2013	2014	2015	2014 Q1	2014 Q2	2014 Q3	2014 Q4	2015 Q1	2015 Q2	2015 Q3	2015 Q4
Beef and veal																			
Production	'000 tonnes	1001.7	973.5	706.8	761.8	908.7	935.5	885.2	846.7	877.3	887.9	221.2	218.2	209.8	228.2	224.2	207.6	219.7	236.5
Imports	'000 tonnes	290.4	297.6	349.0	493.8	397.3	382.9	406.3	393.1	413.7	430.2	94.2	98.8	102.9	117.8	101.9	104.8	113.7	109.8
(Fresh/frozen)		174.2	172.7	236.8	299.1	294.4	291.7	291.8	298.8	315.0	331.9	71.1	74.8	77.5	91.5	79.4	79.8	88.9	83.9
(Processed)		116.2	124.9	112.2	194.7	102.9	91.3	114.6	94.3	98.7	98.3	23.1	24.0	25.4	26.3	22.5	25.0	24.8	25.9
Exports	'000 tonnes	128.1	279.6	2.4	14.9	137.5	176.0	147.9	131.8	142.2	131.7	33.6	35.4	35.6	37.6	32.0	31.3	32.6	35.8
(Fresh/frozen)		124.0	273.6	0.0	11.3	126.8	164.8	136.9	122.1	131.7	122.1	31.3	32.2	33.1	35.2	29.1	29.1	30.0	33.9
(Processed)		4.1	6.0	2.4	3.6	10.7	11.1	11.0	9.7	10.5	9.6	2.4	3.2	2.5	2.4	2.9	2.2	2.6	1.9
Total consumption	'000 tonnes	1100.5	1013.3	1088.4	1248.9	1168.5	1142.5	1143.6	1108.0	1148.9	1186.4	281.7	281.7	277.1	308.4	293.9	281.0	300.8	310.4
Per capita	kg	19.2	17.5	18.5	20.7	18.8	18.2	18.0	17.3	17.8	18.4								
Stock change		60.3	-21.8	-34.5	-7.5														
Self-sufficiency	%	91.0%	96.1%	64.9%	61.0%	77.8%	81.9%	77.4%	76.4%	76.4%	74.8%	78.5%	77.5%	75.7%	74.0%	76.3%	73.9%	73.0%	76.2%
Sheep meat																			
Production	'000 tonnes	370.3	364.1	360.8	331.5	277.4	289.1	275.4	289.5	297.5	305.5	65.5	67.6	79.3	85.2	68.3	68.2	87.2	81.8
Imports	'000 tonnes	145.0	138.4	124.2	129.3	121.0	103.9	100.3	115.5	107.8	109.6	31.2	36.6	21.1	18.8	34.5	31.3	21.0	22.8
(Fresh/frozen)		144.5	138.3	123.3	123.7	118.6	102.3	99.2	112.4	105.6	107.6	30.7	36.1	20.6	18.2	34.0	30.9	20.5	22.2
(Processed)		0.5	0.1	0.9	5.6	2.4	1.6	1.1	3.1	2.1	2.1	0.5	0.5	0.5	0.6	0.5	0.5	0.5	0.6
Exports	'000 tonnes	80.3	147.4	99.3	86.5	92.7	100.6	99.0	109.0	107.6	83.2	24.7	26.4	26.8	29.7	20.6	19.2	22.6	20.8
(Fresh/frozen)		79.7	147.4	99.2	86.1	92.1	99.7	98.2	108.4	107.3	83.0	24.7	26.4	26.7	29.6	20.5	19.2	22.6	20.7
(Processed)		0.6	0.0	0.1	0.4	0.6	0.8	0.8	0.6	0.2	0.2	0.1	0.1	0.1	0.1	0.1	0.0	0.0	0.1
Total consumption	'000 tonnes	428.7	350.8	390.3	372.8	305.8	292.5	276.8	295.9	297.7	332.0	72.0	77.8	73.7	74.3	82.2	80.6	85.6	83.8
Per capita	kg	7.5	6.0	6.6	6.2	4.9	4.7	4.3	4.6	4.6	5.1								
Stock change		6.2	4.3	-4.6	1.4														
Self-sufficiency	%	86.4%	103.8%	92.4%	88.9%	90.7%	98.9%	99.5%	97.8%	99.9%	92.0%	91.0%	86.9%	107.6%	114.6%	83.1%	84.6%	101.3%	97.6%
Pig meat																			
Production	'000 tonnes	946.1	992.1	923.1	705.6	758.0	805.7	824.6	833.1	862.9	901.9	212.2	206.8	214.8	229.1	221.8	217.7	221.1	236.8
Imports	'000 tonnes	495.6	495.5	689.7	909.9	940.7	960.1	942.3	928.0	948.0	965.5	227.8	236.6	235.0	248.7	233.1	227.2	244.9	260.3
(Fresh/frozen)		85.3	137.9	266.4	475.0	401.9	409.9	387.1	392.1	396.2	409.5	95.3	99.8	96.7	104.4	97.8	96.3	103.0	112.4
(Bacon/ham)		304.0	264.9	315.5	331.6	365.7	327.5	301.6	292.3	299.7	293.9	72.1	72.5	75.8	79.2	71.7	69.7	74.0	78.6
(Processed)		106.3	92.7	107.7	103.2	173.0	222.6	253.6	243.6	252.1	262.1	60.3	64.3	62.4	65.0	63.7	61.2	67.9	69.3
Exports	'000 tonnes	59.5	162.0	229.1	123.3	185.4	206.4	202.9	229.1	233.3	235.5	56.2	55.6	61.3	60.3	58.2	54.9	61.2	61.2
(Fresh/frozen)		50.9	149.5	207.7	98.3	143.0	154.0	166.4	195.0	197.3	199.1	47.8	46.2	52.6	50.7	49.2	45.2	52.0	52.7
(Bacon/ham)		5.9	5.5	10.7	12.4	25.6	39.7	18.1	15.9	16.2	18.6	3.9	4.1	3.9	4.3	4.2	4.8	4.7	5.0
(Processed)		2.7	7.0	10.6	12.7	16.7	12.7	18.4	18.3	19.7	17.8	4.5	5.2	4.8	5.3	4.8	5.0	4.5	3.5
Total consumption	'000 tonnes	1382.4	1318.9	1391.7	1491.5	1513.3	1559.3	1564.0	1532.0	1577.7	1632.0	383.8	387.8	388.6	417.5	396.7	389.9	405.8	435.9
Per capita	kg	24.2	22.7	23.6	24.8	24.3	24.9	24.6	23.9	24.4	25.3								
Stock change		-0.2	0.1	-7.2	1.8														
Self-sufficiency	%	68.4%	75.2%	66.3%	47.3%	50.1%	51.7%	52.7%	54.4%	54.7%	55.3%	55.3%	53.3%	55.3%	54.9%	55.9%	55.8%	54.8%	54.3%
Poultry meat																			
Production	'000 tonnes	1140.0	1426.9	1518.6	1567.2	1539.1	1557.6	1607.1	1660.8	1645.9	1688.9	412.6	400.2	414.9	418.3	413.2	415.1	425.3	435.3
Imports	'000 tonnes	146.3	283.9	454.9	660.6	773.9	857.2	817.3	824.4	872.0	938.1	214.3	219.7	207.2	230.7	224.8	237.8	228.5	247.0
(Fresh/frozen)		142.1	250.9	355.2	484.2	469.3	512.0	464.2	463.8	487.5	517.4	112.7	120.7	121.4	132.7	121.6	121.5	130.1	144.1
(Processed)		4.2	33.0	99.7	176.3	304.6	345.2	353.1	360.6	384.4	420.7	101.6	99.0	85.8	98.0	103.3	116.3	98.4	102.8
Exports	'000 tonnes	64.6	176.2	191.2	294.4	314.6	344.4	333.8	382.4	388.3	322.4	79.0	117.1	97.0	95.3	86.3	84.0	71.7	80.4
(Fresh/frozen)		64.5	163.5	173.7	261.3	269.0	293.3	283.8	336.4	335.0	273.1	66.0	103.5	85.1	80.4	72.0	71.7	60.3	69.2
(Processed)		0.1	12.7	17.5	33.1	45.5	51.1	49.9	46.0	53.3	49.3	13.0	13.6	11.9	14.8	14.3	12.3	11.5	11.2
Total consumption	'000 tonnes	1212.4	1531.4	1782.4	1933.4	1998.5	2070.4	2090.6	2102.8	2129.6	2304.6	547.9	502.8	524.2	553.3	553.1	567.3	580.8	601.9
Per capita	kg	21.2	26.4	30.5	31.8	31.8	32.7	32.8	32.8	32.9	35.7								
Stock change		8.9	3.2	-13.4	9.9														
Self-sufficiency	%	94.0%	93.2%	85.2%	81.1%	77.0%	75.2%	76.9%	79.0%	77.3%	73.3%	75.3%	79.6%	79.0%	75.5%	75.0%	72.9%	73.0%	72.3%

Note: All data is carcase weight equivalent
Stock changes not reported by Defra after 2005
Source: Defra, HMRC/GTIS

While the Agriculture and Horticulture Development Board seeks to ensure that the information contained within this document is accurate at the time of printing, no warranty is given in respect thereof and, to the maximum extent permitted by law, the Agriculture and Horticulture Development Board accepts no liability for loss, damage or injury howsoever caused (including that caused by negligence) or suffered directly or indirectly in relation to information and opinions contained in or omitted from this document. AHDB Pork and AHDB Beef & Lamb are part of the Agriculture and Horticulture Development Board. © Agriculture and Horticulture Development Board 2016. All rights reserved.

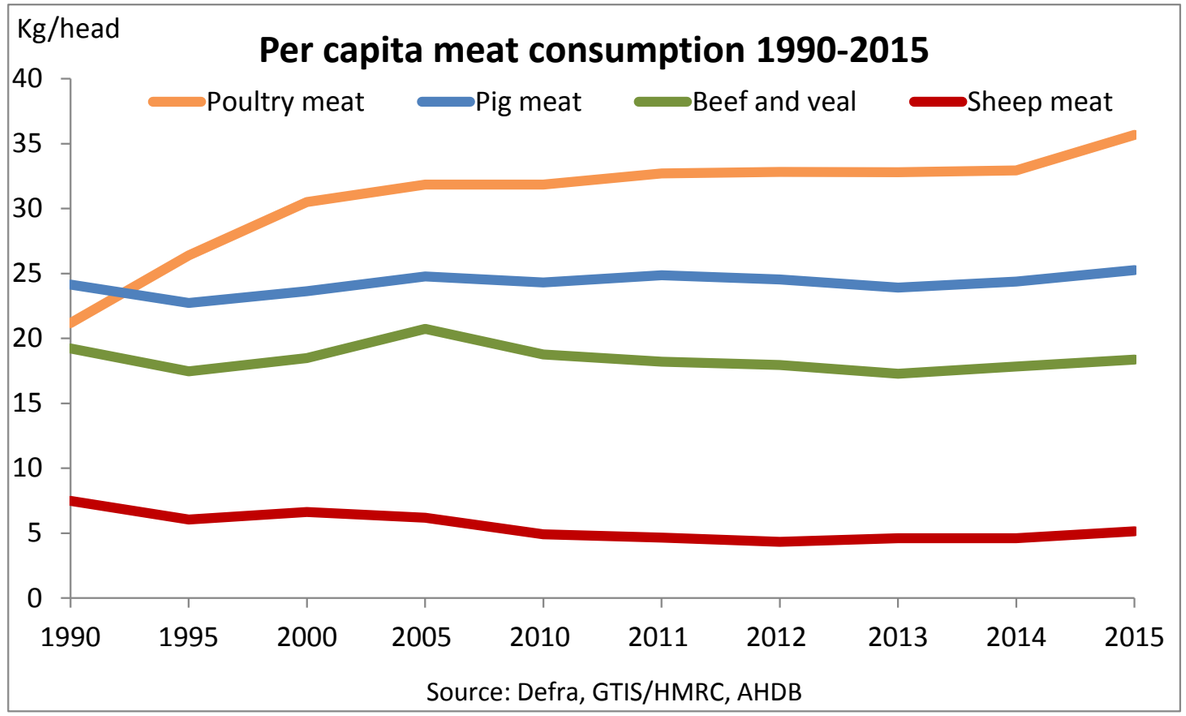

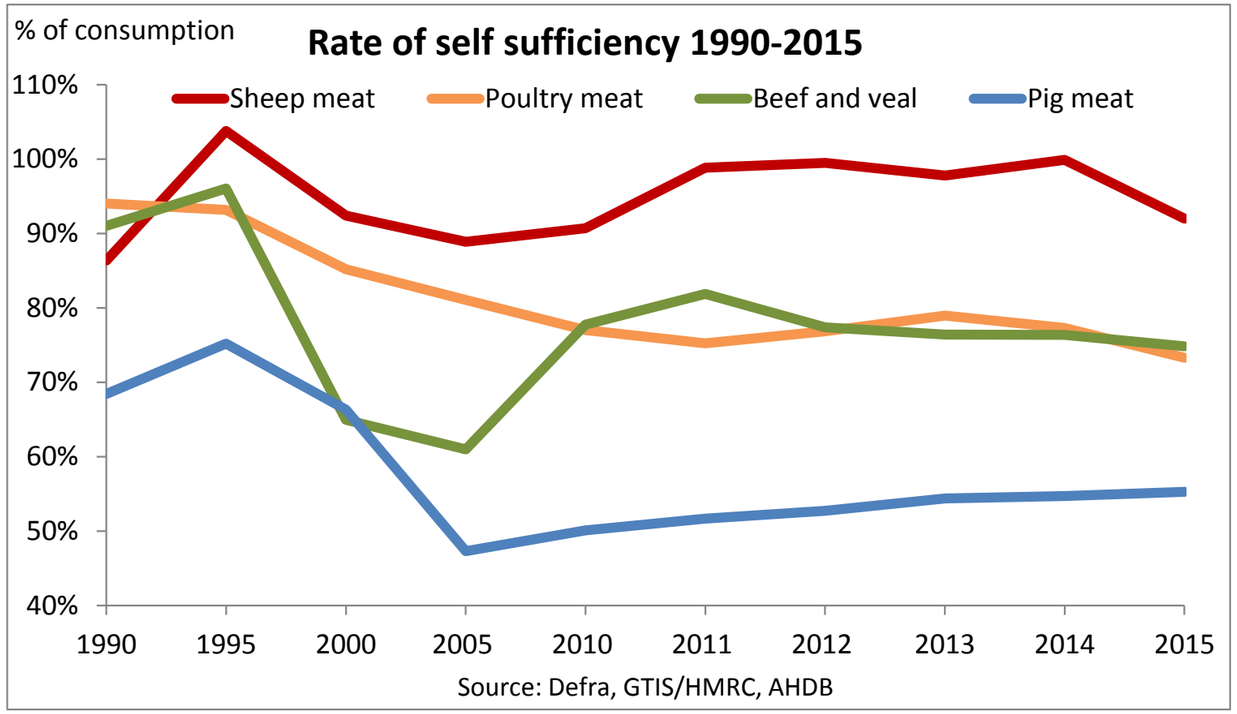

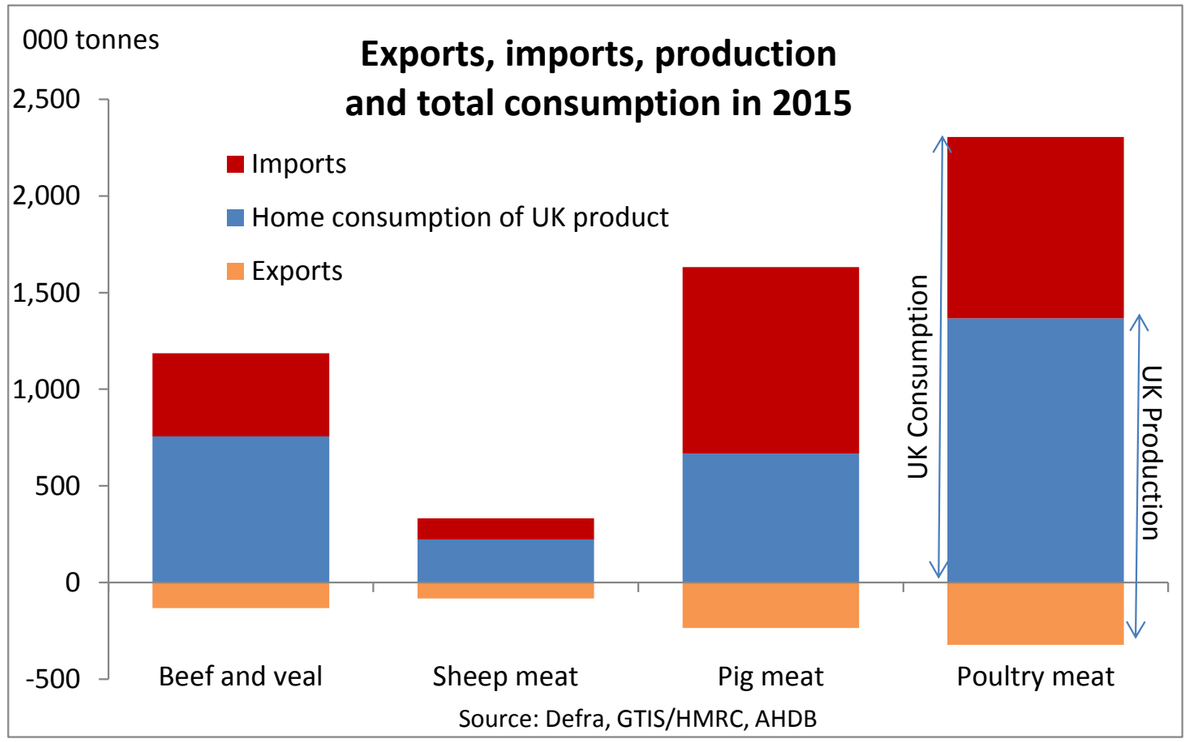

While the Agriculture and Horticulture Development Board seeks to ensure that the information contained within this document is accurate at the time of printing, no warranty is given in respect thereof and, to the maximum extent permitted by law, the Agriculture and Horticulture Development Board accepts no liability for loss, damage or injury howsoever caused (including that caused by negligence) or suffered directly or indirectly in relation to information and opinions contained in or omitted from this document. AHDB Pork and AHDB Beef & Lamb are part of the Agriculture and Horticulture Development Board. © Agriculture and Horticulture Development Board 2016. All rights reserved.